



Shower solution for timber floor


The fully sealed slim shower element is developed especially for installation in suspended timber floors. Thanks to its thickness of just 25 mm at the outer edges, it can be integrated flush with existing floorboards without time-consuming levelling measures. The result is an accessible walk-in-shower with elegant linear drainage and peace of mind about the moisture-sensitive timber floor.



The wedi Fundo channel drain-substructure element provides secure and tailored support for the drain under the Fundo RioLigno.



Thanks to the low height at its outer edges, flushto-floor installation with the Fundo RioLigno is simple and straightforward.



It can also be installed on top of floorboards in conjunction with wedi building boards to level the height.

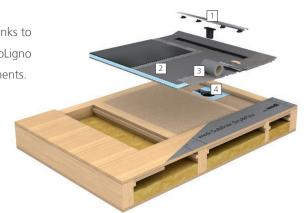


Unbeatable on timber

Special care must be taken when sealing surfaces that are sensitive to moisture. Thanks to being sealed and tested in the factory, just like all other Fundo floor elements, the RioLigno is easy and safe to install and is 100 % compatible with other wedi system components.

Used products

- 1 wedi Fundo channel cover Here with exclusive design, length 700 mm
- 2 Fundo RioLigno Flush-to-floor shower element for suspended timber floors
- 3 wedi Fundo sealing set Specially for sealing to adjoining surfaces
- 4 wedi Fundo channel drain Here with DN 50 horizontal drain wedi Fundo channel drain-substructure element • For secure positioning of the drain



Fundo RioLigno

		length × width × thickness	pallet edging	order no.
	channel length 700 mm	900 × 900 × 25 mm	10 pieces	075100200
	channel length 700 mm	1.200 × 900 × 25 mm	10 pieces	075100201
	channel length 900 mm	1.200 × 1.200 × 25 mm	10 pieces	075100202
	channel length 800 mm	1.600 × 1.000 × 25 mm	10 pieces	075100203

Necessary accessories:







wedi Fundo channel drains




wedi Fundo sealing set

Other system components:



wedi Fundo channel drain-substructure element



Fundo Discreto attachment element

wedi Fundo channel cover standard, stainless steel



wedi Fundo channel cover tileable, stainless steel

i Further product information and all product data can be found in the current wedi price list and at www.wedi.eu

Fundo Riolito slope profile, stainless steel V₂A

Fundo Riolito slope profile wall, stainless steel V₂A

Your specialist retailer: