













# THE SMART CHOICE

The modular construction of Kalea C1 Futura enables us to streamline our lift production, but also offers you several advantages: Your lift can be delivered and installed a lot faster than other lifts, while our ready-made lift concept minimises the need for refurbishment and reduces your building costs. In addition, our screw-driven system is very reliable and low-maintenance, compared to other drive systems.




FUTURA
















# 1898 SINCE









IDEAL LIFT FOR COMMERCIAL USE

For commercial, industrial and retail buildings, Kalea C1 Futura offers you an elegant, efficient and adaptable lift solution. Our great choice of colours and materials makes it easy for you to create a lift design, perfectly in tune with your brand and sense of style.





**FLOOR** 

Standard carpet - Altro Walkway - Classified A+ in the Green Guide with slip resistance R10. Black 100% phtalate free vinyl.



**FLOOR** 

Kalea offers a variation of floor options with selected patterns like Forbo Surestep Material Black Seagrass 18572.



**FLOOR** 

All floors contain recycled material.
The durable and anti-slip treated surface
is suitable for public environments.



**CABIN WALLS** 

Rustic oak continues to be a strong trend and looks just as great in a country home as in an industrial style flat.



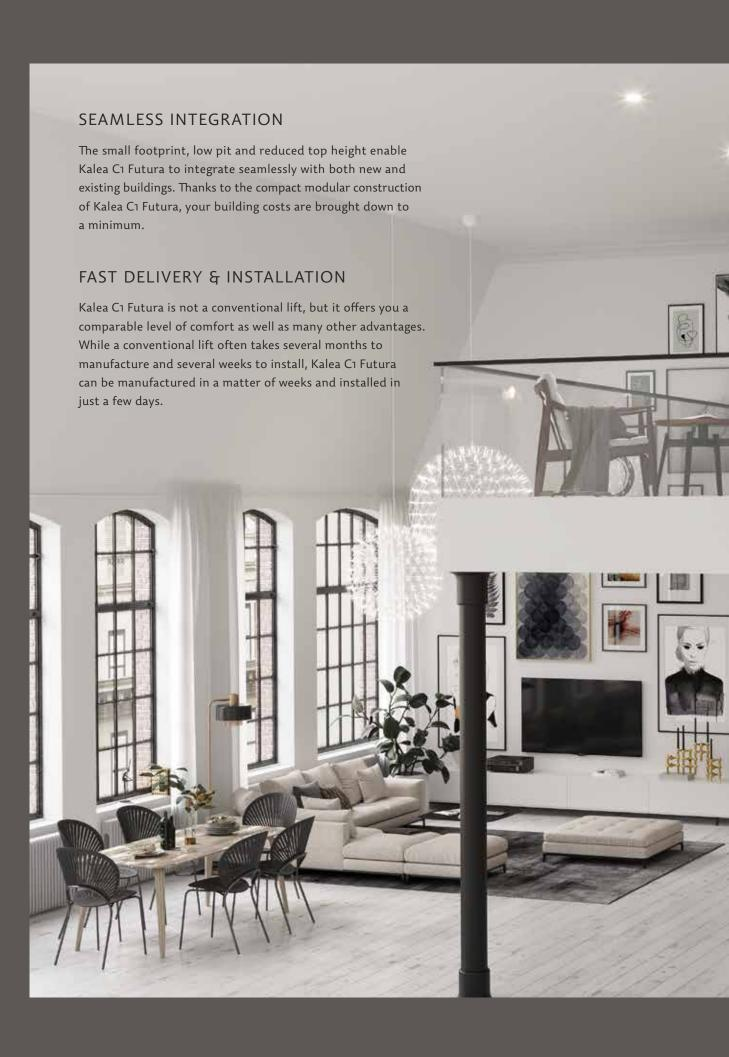
**CABIN WALLS** 


Blonde wood makes your room look light, airy and sophisticated in a very Scandinavian fashion.



**CALL BUTTON** 

C1 Futura is available with elegant and user-friendly touchscreen controls inside the cabin and on the landings.















Kalea C1 Futura makes it possible to create a unique lift design that is perfectly in tune with your building. Our wide range of design options including colours, materials and cabin features, makes it easy to create a bespoke lift design.




Kalea C1 Futura offers you the freedom to design the lift of your <u>dreams</u>. Visit our website for inspiration – www.kalealifts.com.



**FLOOR** 

The floor is a key element of the overall lift design. Kalea C1 Futura can be fitted with the floor tiles or laminate of your choice.



**FLOOR** 

Forbo Surestep Wood Rustic Oak 18972 creates as nice contrast to our different cabin colours or can be combined with walls in a matching oak wood pattern.



**FLOOR** 

Add your own personal touch. We deliver the cabin without floor covering, you choose whatever floor you like.




**CABIN WALLS** 

Brushed Argent is a metal laminate with a stainless steel look. If you are looking to create a timeless lift design, this is a great choice.



**CABIN WALLS** 

The Black Wood laminate is a bold and elegant choice, that will add a sense of mystery and drama to any room.



**CABIN WALLS** 

Oyster Grey is an example of our plain coloured laminates. This light and sophisticated hue will blend in beautifully with most interiors.





#### CABIN FEATURES

You decide exactly how you want to design and equip your cabin. Choose from a wide range of control panels, doors, buttons and lights.

#### CLASSIC CONTROL PANEL

The classic control panel is equipped with tactile and illuminated push buttons in compliance with European Accessibility Standard EN 81-70. The panel is available in up to 300 colours or in brushed stainless steel.

#### **DOORS**

The telescopic sliding doors are available in steel or glass. Both door models are available in up to 300 colours. In addition, the steel doors can be delivered with El60 fire rating or in a stainless steel finish.

#### **CLASSIC CALL BUTTONS**


The classic push buttons are tactile and equipped with a backlight, in compliance with European Accessibility Standard EN 81-70. Buttons are available with a white, grey or black face plate.

#### **CEILING WITH LED LIGHTS**

The ceiling with durable, energy-saving LED lights is available in up to 300 different colours.








# LED LIGHT DIFFUSER CEILING

The white, frosted diffuser ceiling is illuminated by durable, energy-saving LED lights.

#### MIRROR

A full-height mirror is available for the cabin wall opposite the door.



# TOUCHSCREEN CONTROL PANEL

The contemporary design of this elegant control panel includes user-friendly and highly responsive touchscreen buttons and an integrated floor level indicator.\*

# TOUCHSCREEN CALL BUTTON

User-friendly and highly responsive touchscreen call button with integrated level indicator.\*

<sup>\*</sup> Touchscreen controls are only recommended for locations with a low risk of reckless use or vandalism.



Walls: White standard laminate. Black profiles. Control panel: Black. Ceiling with LED light RAL 9016.



Walls: Brushed Argent laminate, mirror. Coated control in RAL9006. Coated ceiling in RAL 9006 with LED-light.



Walls: Folkstone laminate, matching profiles RAL830. Open through with white door. Black coated control. Coated ceiling: RAL830 with LED-light.



Walls: Folkstone laminate, Black coated profiles. Black coated control. White coated ceiling with LED-light.



Walls: Laminate: Oyster grey, mirror and laminate with matching coated profiles: RAL1015. Black touch control. Light screen ceiling.



Walls: Glass, mirror and laminate: Otter. Black profiles. Black touch control. Light screen ceiling.



Walls: Glass, glass and laminate: Terril. Black profiles. Black touch control. Light screen ceiling.



Walls: Glass, mirror and laminate: Just Rose. Matching coated profiles and control panel RAL490. Light screen ceiling.



Walls: Glass and laminate: Magnolia. Black profiles. Touch control. Light screen ceiling.



Walls: Glass, mirror and laminate: Polar Aland Pine. Black profiles. Touch control. Light screen ceiling.



Walls: Glass, mirror and laminate: Nevada Oak. Black profiles. Touch control. Light screen ceiling. Floor: Rustic Oak.



Walls: Glass, mirror and laminate: Black Wood. Black profiles. Touch control. Light screen ceiling.



Walls: White laminate, open through with white door and matching profiles. Black touch control. Light screen ceiling.



Walls: Glass, open through with glass door. Fontana laminate, black profiles. Black touch control. Light screen ceiling.



Walls: Glass, open through with glass door. Brushed Argent laminate, Black profiles. Control panel: Stainless steel. Light screen ceiling.



Walls: Brushed Argent laminate, Black profiles. Black touch control. Light screen ceiling.

# **CUSTOMISE YOUR LIFT**

Discover our wide range of colours, materials and floors. For more information, please visit www.kalealifts.com

# LAMINATE FOR CABIN WALLS



#### **FLOOR OPTIONS**



# GLAZING OPTIONS FOR SHAFT



Clear glass

Arctic Snow









Light Fume Grey Dark Fume Brown

